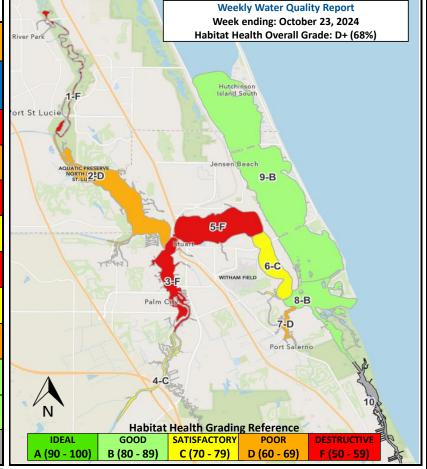
Weekly Water Quality Report


Data on water quality to assess habitat health in the St. Lucie Estuary and southern Indian River Lagoon is collected and provided by volunteers for the Florida Oceanographic Society's Water ecoSystem Surveys (FLOWSS) community science program. For more information, past reports, or to support our water quality monitoring, visit www.floridaocean.org/water-quality






	Reporting Week: October 17th, 2024 to October 23rd, 2024										
HABITAT HEALTH OVERALL GRADE		score 68%		GRADE D+		STATUS POOR					
Zone	Location	# of Reports	Water Temp. (°C)	рН	Secchi Visibility (m)	Salinity (ppt)	Dissolved Oxygen (mg/L)	Score Grade Status			
1	Winding North Fork	1	27	7.2	0.7 Fair	0.0 Poor	2.9 Poor	56% _F			
2	North Fork	3	26	7.5	0.7 Fair	0.7 Poor	5.3 Good	66% _D			
3	South Fork	5	23	7.5	0.4 Poor	1.4 Poor	5.0 Fair	51% _F Destructive			
4	Winding South Fork	1	25	7.2	0.5 Fair	1.0 Fair	4.4 Fair	71% C			
5	Wide Middle River	3	26	7.7	0.4 Poor	4.7 Poor	6.6 Good	56% _F Destructive			
6	Narrow Middle River	2	26	7.9	1.1 Good	12.5 Poor	5.7 Good	77% C			
7	Manatee Pocket	4	27	7.5	0.8 Fair	10.0 Poor	7.5 Good	66% D			
8	Inlet Area	2	21	8.2	0.7 Fair	33.0 Good	7.2 Good	87% B			
9	Indian River Lagoon	5	25	8.0	1.4 Good	27.2 Fair	7.0 Good	87% B			
10	Intracoastal Waterway South	0			Data	Not	Available				







Measured in parts per thousand (ppt)							
Zone	Poor	Fair	Good				
1 & 4	< 1 or > 15	1 - 2 or 8 - 15	2 - 8				
2 & 3	< 10	10 – 15 or > 25	15 - 25				
5	< 15	15 - 20	> 20				
6	< 20	20 - 25	> 25				
7	< 20	20 – 27.5	> 27.5				
8, 9, & 10	< 25	25 - 30	> 30				

Disclaimer: The data found on this report is collected by citizen scientists who volunteer their time and effort for the FOS FLOWSS program. Although the data is screened, it comes with no warranties regarding the completeness, accuracy or reliability and is intended for educational and outreach use only. This map is not to be used to indicate current bacteria levels, nutrient levels, or the presence of harmful algae blooms. For up to date information on bacteria levels, visit the Florida Health Beaches Program (www.floridahealth.gov/environmental-health/beach-water-quality). For up to date information on nutrients levels, visit ORCA Kilroy (http://api.kilroydata.org/public/) or HBOI LOBO (www.irlon.org/?health).